



◆ Front Cover: Adelaide 2248

Harlow 0764 / 2515 / 2515 / 0764 ▲▼

Everton 0764 / 0842RD / 0764

Artisan 0764 / 2264 / 0764







Doorlites featured in either smooth (white) or woodgrain (stained) fiberglass doors. Some exceptions apply. Door slabs supplied by Plastpro, inc., a leading manufacturer of fiberglass door products. Contact your dealer for a complete list of Plastpro products available in your area.





Contents

Your Home

Homes come in every shape, size and design. So, whether your home is old or new, big or small, Contemporary or Colonial, finding a glass style that compliments what you have is important.

But, finding the style of glass that reflects your needs and wants is even more important. Our designers understand this. They have created designs that are simple to intricate, clear to obscure. This is where solid metals, textured and beveled glass come together to create true works of art. Everyone is different and so are our designs.

Let Trimlite help you create a front entrance that will be the focal point of your home and a true reflection of your taste and style. So now, it's your time to choose.

Privacy Guide

Deciding the level of privacy that you want is much easier now. Please refer to our Privacy Guide on pages 44 and 45. Here you will find all 23 of our designs, shown side by side, with a "static object" placed behind. This simple guide allows you to decide what level of "Privacy" is best for you when comparing between our doorlite choices.







NEW	Adelaide	Patina	6 - 7
NEW	Artisan	Patina	10 - 11
NEW	Aurora	Brass, Patina and Zinc	29
	Bevel	Brass and Zinc	40
	Canterbury	Patina	18 - 19
	Cascade	Zinc	42
NEW	_	Patina and 7inc	12 - 13
NEW	Harlow	Patina and Zinc	8-9
NEW	Hastings	7 inc	24 - 25
	Lancaster	Patina and Zinc	34 - 35
	Lancaster		34 - 33
		Forged Iron	22 - 23
	Lexington Madison	Patina Castlite Glass	
			41
	Monte Carlo	Zinc	37
	Newport	Patina	28
	Niagara	Brass, Patina and Zinc	36
	Pinehurst	Forged Iron	32
	Riverton	V-Groove	38
NEW	Royston	Patina	14 - 15
	Savannah	Patina and Zinc	20 - 21
	Star	Brass and Zinc	39
	Waterton	Patina	30 - 31
	West Coast	Brass and Zinc	43
	Internal Blinds	Raise, Lower and Tilt	49
	Internal Grids	5/8" White and LoE	50
	One Lites	LoE and Obscure	50
	Venting	LoE	49
	Privacy Guide		44 - 45
	Specifications		46 - 47

Please Note: Due to ongoing product development Trimlite reserves the right to make changes in design, materials and specifications without notice. Please contact your dealer for more information.

Adelaide












0836 / 2236 / 0836



0764 / 2516C* / 0764





0764 / 2264 / 0764 with Transom

- Privacy Guide. See pages 44 and 45.
- * Shown in the Plastpro Craftsman 6 panel fiberglass door. Only available in 2/10 & 3/0 x 6/8. Not available in steel. Optional matching Dentil Shelf available.







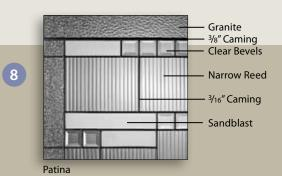
0764 / 2515* / 0764



0764 / 2264 / 0764




2248 / 2248




^{*} Shown in the Plastpro Craftsman 6 panel fiberglass door. Only available in 2/10 & 3/0 x 6/8. Not available in steel. Optional matching Dentil Shelf available.

Harlow



Artisan









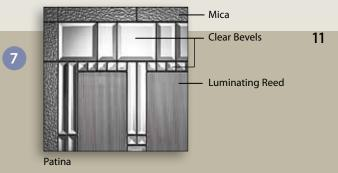





Privacy Guide. See pages 44 and 45.

0848 / 2248 / 0848

* Shown in the Plastpro Craftsman 6 panel fiberglass door. Only available in 2/10 & 3/0 x 6/8. Not available in steel. Optional matching Dentil Shelf available.



Everton













0848 / 2248 / 0848 Zinc



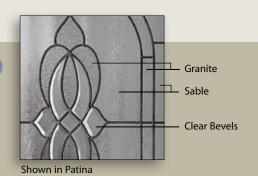
2208 Patina



0836 / 2236 / 0836 Patina



0764 / 2264 / 0764 with Transom Zinc



Royston







0764 / 2264 / 0764



0836 / 2208 / 0836



0836 / 2236 / 0836



0848 / 2248 / 0848 with Transom



Privacy Guide. See pages 44 and 45.

3/8" Caming

* Shown in the Plastpro Craftsman 6 panel fiberglass door. Only available in 2/10 & 3/0 x 6/8. Not available in steel. Shown with Dentil Shelf option.

8









Canterbury



0764 / 2264 / 0764 ► with Transom






2264 / 2264



0764 / 1842OV / 0764



0836 / 2236 / 0836






0848 / 2248 / 0848 with Transom










2264 Patina



2236 / 0836 Zinc



0764 / 2515* / 0764 Patina



Shown in Zinc



0848 / 2248 / 0848 with Transom Zinc

- Privacy Guide. See pages 44 and 45.
- * Shown in the Plastpro Craftsman 6 panel fiberglass door. Only available in 2/10 & 3/0 x 6/8. Not available in steel. Optional matching Dentil Shelf available.

Savannah



Lexington



2248 / 2248

Lexington	0836	2236	0848	2248	0764	2264	2208	2515
Patina			•	•		-		•

NOTE: Transom available. Please refer to page 51 for more information.







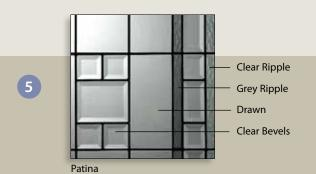








0836 / 2236 / 0836



Privacy Guide. See pages 44 and 45.



0764 / 2515* / 0764 with Transom

* Shown in the Plastpro Craftsman 6 panel fiberglass door. Only available in 2/10 & 3/0 x 6/8. Not available in steel. Optional matching Dentil Shelf available.








0848 / 2248 / 0848



2515*



0836 / 2208 / 0836



0764 / 2264 / 0764 with Transom

- Privacy Guide. See pages 44 and 45.
- * Shown in the Plastpro Craftsman 6 panel fiberglass door. Only available in 2/10 & 3/0 x 6/8. Not available in steel. Optional matching Dentil Shelf available.

Hastings







Pinehurst ► 0764 / 2264 / 0764

◄ Canterbury 0848 / 1842OV / 0848

Newport



Newport 0836 2236 0848 2248 0764 2264 2208 2515 Privacy Guide. See pages 44 and 45.

Patina NOTE: Transom available. Please refer to page 51 for more information.



Aurora



0764 / 1842OV / 0764 Patina



0848 / 2248 / 0848 Brass



0836 / 2236 / 0836 Zinc



Shown in Zinc

Privacy Guide. See pages 44 and 45.	
-------------------------------------	--

Aurora	0836	2236	0848	2248	0764	2264	1842OV
Brass							
Zinc							
Patina	•	-	•	-	-	•	-

29

NOTE: Transom available. Please refer to page 51 for more information.

Waterton











0836 / 2236 / 0836





2515*



0880 / 2280 / 0880 (8ft entry)




Patina

- Privacy Guide. See pages 44 and 45.
- * Shown in the Plastpro Craftsman 6 panel fiberglass door. Only available in 2/10 & 3/0 x 6/8. Not available in steel. Optional matching Dentil Shelf available.

Pinehurst

0764 / 2264 / 0764 ▶







Pinehurst	0848	2248	2248C	0764	2064	2264			
Forged Iron	•		•	-	-	-			
NOTE: Transom available. Please refer to page 51 for more information.									

Laredo



Laredo	0836	2236	0848	2248	0764	2264			
Forged Iron	•	-	-	-	-	•			
NOTE: Transom available. Please refer to page 51 for more information.									

Lancaster



2248 / 2248 🕨 with Transom Patina

Lancaster	0836	2236	0848	2248	2248C	0764	2264	1842OV
Zinc								•
Patina		-	-	-	-	-	-	-





0764 / 1842OV / 0764 Patina



0836 / 2236 / 0836 Zinc



0764 / 2264 / 0764 Zinc



0848 / 2248C / 0848 Patina

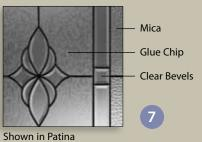


Shown in Zinc

Niagara







Privacy Guide. See pages 44 and 45

Niagara	0718	0836	2236	0848	2248	0764	1842OV	0842RD	2210SB
Brass									
Zinc									
Patina	-		•	-	•	-	•	•	•

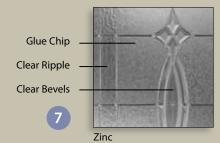
NOTE: Transom available. Please refer to page 51 for more information

Monte Carlo



Privacy Guide. See pages 44 and 45

Monte Carlo	0836	2236	0848	2248	0764	1842OV	2057OV		
Zinc							-		
NOTE: Transom available. Please refer to page 51 for more information.									



,

Riverton









2516C* Obscure

Riverton doorlites come standard with Low E (**LoE-272**) glass. However, some exceptions may apply. Contact your dealer for more details. See page 50 for more information.

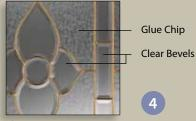
- Privacy Guide. See pages 44 and 45.
- * Shown in the Plastpro Craftsman 6 panel fiberglass door. Only available in 2/10 & 3/0 x 6/8. Not available in steel. Shown with Dentil Shelf option.

Riverton	0836	2236	0764	2064	2264	2515	2516C			
V-Groove Obscure										
V-Groove Clear										
NOTE: Transom not available for this design										

38

Star





Shown in Brass

Privacy Guide. See pages 44 and 45.

Star	0836	2236	0848	2248	0764	1842OV
Brass						
Zinc						

NOTE: Transom available. Please refer to page 51 for more information.



0764 / 2210SB / 0764 Brass



0836 / 2236 / 0836 Brass



2264RD / 2264RD Zinc

40

Bevel	0836	2236	0764	2064	2264	2264RD	2210SB		
Brass									
Zinc									
NOTE: Transom not available for this design.									



2064 or 2264 Zinc



Privacy Guide. See pages 44 and 45

Madison





2236 / 0836



0848 / 2248 / 0848



0764 / 1842OV / 0764





All Madison doorlites come standard with Low E (**LoE-272**) glass. See page 50 for more information.

Madison	0836	2236	0848	2248	0764	2264	1842OV		
Castlite									
NOTE: Transam not available for this design									

Privacy Guide. See pages 44 and 45

Cascade



42





Clear Ripple Glue Chip Privacy Guide. See pages 44 and 45

Cascade	0836	2236	0848	2248	0764	2210SB
Zinc						

NOTE: Transom available. Please refer to page 51 for more information.

West Coast



Privacy Guide. See pages 44 and 45


West Coast	0718	0836	2236	0848	2248	0764	2057OV	2210SB	
Brass									
Zinc									
NOTE: Transom available Please refer to page 51 for more information									



Shown in Brass

Privacy Guide

Trimlite offers an extensive line of designs to choose from and the degree of openess or obscurity varies considerably. To help your decision making process we have photographed each design under controlled circumstances so that you can see the difference. With each picture, we have included a number which represents the 'Privacy Level' for that particular design. This number will be referenced on the individual product page as well. Note: this 'guide' is subjective. It should only be used when comparing Trimlite designs.






10

Completely Opaque

from the opposite side.

Only light will travel through

Monte Carlo P37 | Z



Niagara P36 | B.P.Z









West Coast P43 | B.Z

Specifications

Construction

Handcrafted, our decorative glass panels stay true to their stained glass roots.

Using solid metals, where all of the joints are soldered by hand, ensures the panels will be strong enough to withstand daily use.

Our selection of premium art glass and bevels, which makes our designs come to life, are hand cut and fitted. It should be noted that the bubbles, lines, slight surface imperfections or discolourations are characteristics of all hand crafted glass. They are not considered defects.

Once assembled, the panel under goes a thorough cleaning and inspection process. This attention to detail is our assurance of quality to you.

Caming Options

Hand soldered metals in 3 finishes. See individual product pages for availability.



Brass CamingSubtle gloss finish that defines luxury and style.



Patina Caming
Black satin finish offers a rustic or
antique look to your home.



Zinc CamingBrushed chrome appearance brings a contemporary look to your entrance.

Please Note: Due to ongoing product development Trimlite reserves the right to make changes in design, materials and specifications without notice.

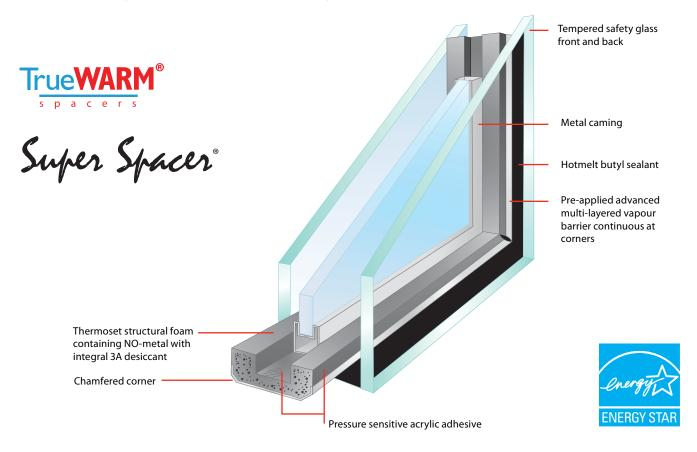
Please contact your dealer for more information.

Insulating System

All Trimlite Decorative Doorlites are made with Super Spacer® Cushion Edge™, a flexible, U-shaped, silicone foam tape product used to wrap around and cushion our center decoratve panel. Featuring a vapor barrier backing, the product used in combination with hot melt butyl, provides a superior Warm-Edge seal.

Performance Features

- Warm-Edge Benefits: Superior silicone foam insulation, low thermal conductivity.
- Silicone Foam Features: Excellent UV resistance and extreme temperature performance.
- Dual-Seal Performance: Chamfered corners for increased sealant depth.
- Tempered Safety Glass: High impact resistant for your peace of mind.



All Trimlite Doorlites are certified by the Insulating Glass Certification Council (IGCC). All Trimlite products are energy tested. Consult your dealer for specific energy ratings.

Warranties: Our products are covered by separate limited warranties. Please contact your dealer for more information.

Internal Blinds and Venting








Internal Blinds





Lift & tilt mini-blinds

- Dust Free.
- Fully raises or lowers like a traditional blind.
- Control light and privacy with easy fingertip tilt adjustment in any position.
- Perfect for patio application.
- Other sizes available*. Contact your dealer for more information.





Venting

1

Half-Vent complete with removable screen

- Maintenance free frame.
- True half venting lite allows for maximum ventilation.
- One piece screen can be easily removed.
- Other sizes available. Contact your dealer for more information.



2236

2064 or 2264

One Lites



764 / 2064 or 2264 / 764 White Internal Grid

One Lite

0

When unobstructed views and maximum light transmission are important.

Available in most standard doorlite sizes. Contact your dealer for a complete list of sizes available in your area.

White Internal Grids



Our ⁵/8" (16mm) wide grids compliment any design and style, creating a classic look.

Available in most standard doorlite sizes. Contact your dealer for a complete list of sizes available in your area.

Need more performance in your doorlite...Consider Cardinal Lo \overline{E}^2 -272 Glass

Available in the clear and white internal grid glass options, the insulating value of Cardinal's $Lo\bar{E}^2$ -272 patented coating is nearly double that of an ordinary insulated glass unit. In winter, $Lo\bar{E}^2$ -272 reflects heat back into the room. In summer, it rejects the sun's heat and damaging UV rays. The coating is virtually invisible to the eye yet blocks 84% of the sun's harmful ultraviolet rays. In fact, $Lo\bar{E}^2$ -272 is the clearest, highest performing glass you can buy. Available in most standard doorlite sizes. Contact your dealer for a complete list of sizes available in your area.



All Trimlite products are energy tested. Consult your dealer for specific energy ratings.

Want privacy in your doorlite...Consider these obscure glass options



Glue Chip Obscure Highly obscure glass with very subtle leaf-like pattern throughout.



Rain Obscure Very pronouced pattern which is also very obscure.



Pinreed Obscure
(groove width ½" - 12.5mm)
Vertical lines create a very modern
look. The glass is completely obscure.

Available in most standard doorlite sizes. Contact your dealer for a complete list of sizes available in your area.

Privacy Guide.See pages 44 and 45

Entrance Configurations

Door Entries


The following drawings represent the more commonly used door and sidelite entrance configurations. Our doorlites come in a variety of sizes as well, so we recommend that you speak with your dealer to determine what combinations will work best for you and your entrance.







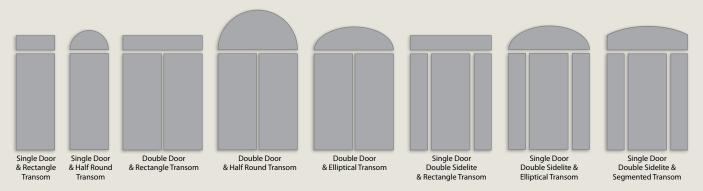






Transoms

Whether you have a single door or something more, transoms are another way to allow more light into your home. Your transom requirements may well be unique to your particular situation. At Trimlite, we recognize this. So, we make every transom to your specifications, giving you the flexibility to choose the design* you want in the shape you need. Rectangle, half round, segmental or something else... let's create the design and shape that will be perfect for you!



Note: Transoms are a **Special Order** item. Please contact your dealer for availability. *Some designs are not available. Please consult our product brochure for availability.

Back Cover: Royston ► 0764 / 2264 / 0764 with Transom



